

Front cover glued wallet **Template ID:** TPTI-CDPSC-006



BREAKER (sex jam)

I can feel it's gone, but I permit my soul to be collected And lining up and down the walls of your nest - it never ends To build it up again We get high To see it for what it is We stand

And I don't want to spend my whole life waiting my whole Life wondering when you would come


To see it for what it is You lost all intent We used to be such good friends Then you found a way out To break it down again We get high

And I don't want to spend my whole life waiting my whole life Wondering when you would come


To see it for what it is
We gave up our lives to be with you
Who looks as radiant? Who?
I'm lost inside of your world
To break it down again
We get high
To see it for what it is
We stand
We stand
We stand - our eyes are barely open our limitations gone

And I don't want to spend my whole life waiting my whole life wondering when you would come

To see it for what it is We gave up







TOO LITTLE, TOO LATE (wonder where you are)

I'm alive to imagine and wonder were you are Everything slows down and I cant shake the thought I wonder where you are Everything just stops and I'm lonely and haunted I wonder where you are I was born to imagine and wonder where you are

WHEN YOU SANG TO ME (desperate)

A little part of me still wants and always wonders if If we had found the missing piece How would it be

I wasn't the only one awake when you sang to me Just how I imagined it would be when you came

I never wanted you to know who I used to be Denying it just forces it to show but you couldn't see

I wasn't the only one awake when you came to me Just how I imagined it would be when you sing La la la la la I need you to (I need you, I need you) La la la la la come with me (I need you, I need you)

Time will tell the most important thing If it's lasting I wouldn't want you any other way So come with me Come with me

I wasn't the only one awake when you came to me Just how I imagined it would be when you sing La la la la la I need you to (I need you, I need you) La la la la la come with me (I need you, I need you)

ANYTIME

Shouldn't mind at all but I hate it
'Cause it's the same old story
The more I try the more I can't get back
You don't even know what you did to me
'Cause it has no ending
The moment that I see you I come back to life

Anytime you want me I'll be there (anytime, anytime now)
Anytime you want me I'll be there (anytime, anytime child)

We could have had it all but you gave it up
You've got to stop pretending
The more I try the more I can't get back
You don't even know what you did to me
It's the same old story
I wouldn't have it any other way at all

Anytime you want me l'll be there (anytime, anytime now) Anytime you want me l'll be there (anytime, anytime child)

Give me what you got girl you're never alone Even if I'm far away know

I'm loving you the second I'm home Anytime you want me I'll be there





İ'LL MİSS YOU

The way you live your life Like you're running out of time I'm gonna miss that The way you do the things You love with so much love

All I remember is us raising hell and having the best time I'll always call on it an just so you know I'll miss you I'll miss you

> The way you loved your friends Like just incase this ends

You've got to go on an cherish your light Live it up every moment and you'll be alright All I remember is us raising hell I'll miss you

Live every moment like this is the end Spend all your time with your family and friends All I remember is us raising hell I'll miss you I'll miss you

STOLEN

you've stolen me

THE MORE YOU GET

There's a bridge over the other side of town That I'd walk over if I want to see my friends But it burnt down

So I never saw anyone of them again And in their place I illed with things that I thought I I could hold onto more

I was only just a child I didn't know what to do with what I had so I So I threw it away

I know now the more you get, the more you get The more you get the less you are

There's a million different sides of me she said There isn't any point in ever getting angry So I try not to the best that I can

I knew a couple people in the program
I knew a couple people who stayed in, and they wont ever leave
I was only just a child I didn't know what to do with anything I had,
So I gave it away

I know now the more you get, the more you get The more you get the less you are We know now the more you get, the more you get The more you get the less you are

I need to surrender but I cant see a thing a thing And I need to believe you but I don't know how to want to surrender could you show me how to I need to believe you but I cant feel a thing I feel nothing I feel nothing I feel, I feel



YOU HAVE TO BELIEVE IT WILL HAPPEN SHINE (new jam) When time slows down and I start to think about all the things we've seen And the boys come running by in a flash of happy noise and I'm scared for them When you've had enough And you no longer feel if it's happening All, all for you Can't believe the things we've seen But I can tell it's Going nowhere (I swear) What did you see in that dream. i can't believe it's happening (i swear) When the door slams loud and you can't stand to be around all the things you've seen And the girls come running by In a flash, a violent waye But you know it won't last If you've gone too far And you no longer feel if its happening When stuck awake at night and every single pen won't write He said that he would meet you there With someone else's ingers in his hair You never thought that it would end like this All, all for you (I swear) Can't believe the things we've seen But I can tell it's Going nowhere (I swear) What did you see in that dream (I swear) I can't believe it's happening (I swear)

If you've had enough

And you no longer feel if it's happening All, all for you

Love will come again when you need it most Nothing happens when you expect it to When you're out of luck, know Everything you want, you have Love will come again when you need it most

(darween)

If you cant make a path and follow it till nothing's left It wasn't in the notes you kept We didn't even realize it was dead We've been at battle for too long

Love will come again when you need it most Nothing happens when you'd expect it to When you're out of luck, know Everything you want, you have Love will come again when you need it most

Love will come again when you need it most Nothing happens when you'd expect it to When you're out of luck, know Everything you want, you have Love will come again when you need it most

You said it wasn't in the notes you kept We didn't even realize it was dead

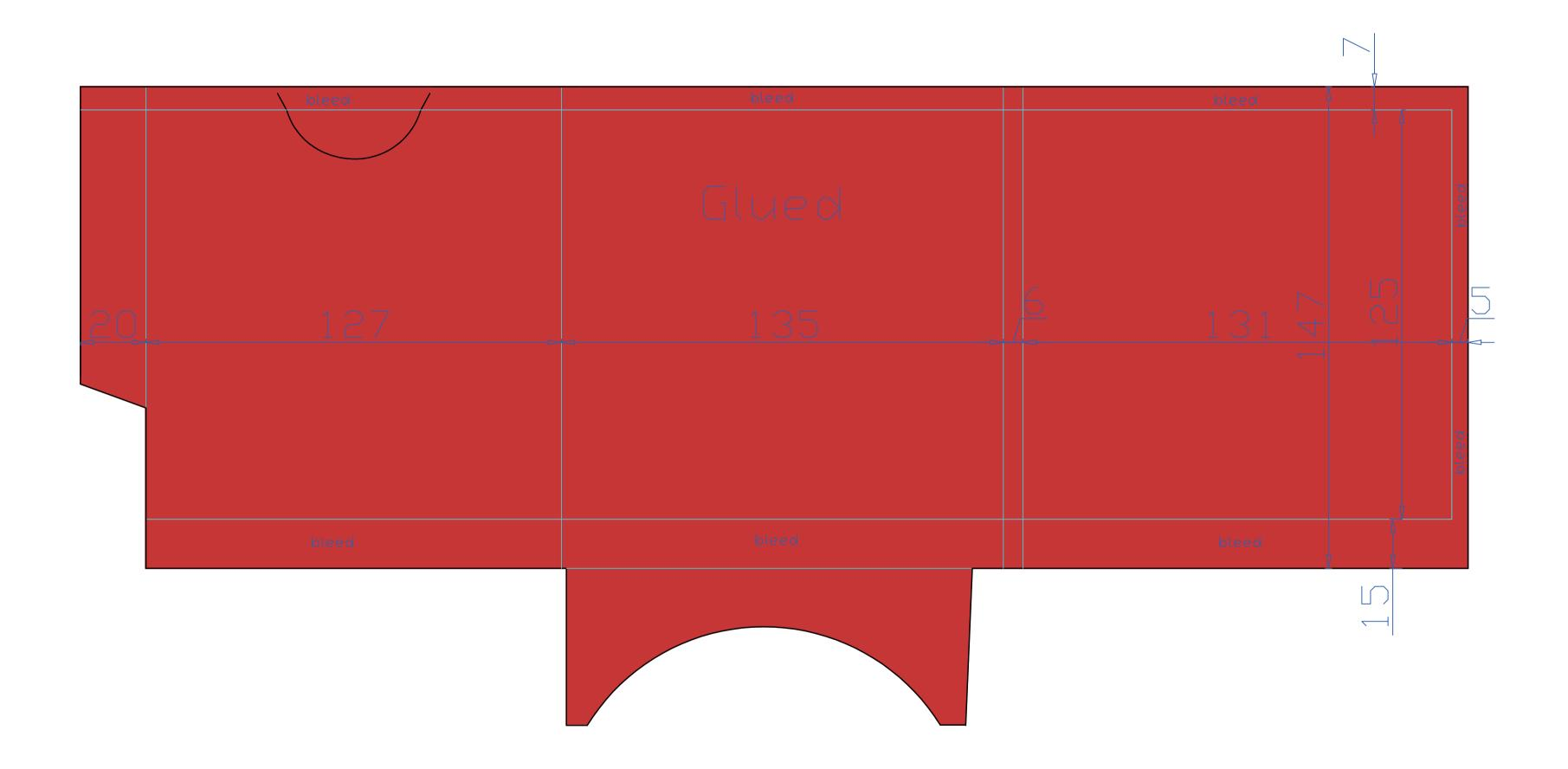
He swears he's coming back to you then say that He's in love with someone new You've been at battle for too long





Engineered, mixed, and produced by Will Yip Additional production by Keith Goodwin and Anthony Green String arrangement by Will Yip Percussion by Tim Arnold Bass, keys and additional vocals by Keith Goodwin Guitar by Dan Schwartz and Brendan Ekstrom Additional vocals by Will Yip Photography by Meredith Green Illustrations by Anthony Green Art by Jacqueline Cheng





Back cover glued wallet

Template ID: TPTI-CDPSC-007

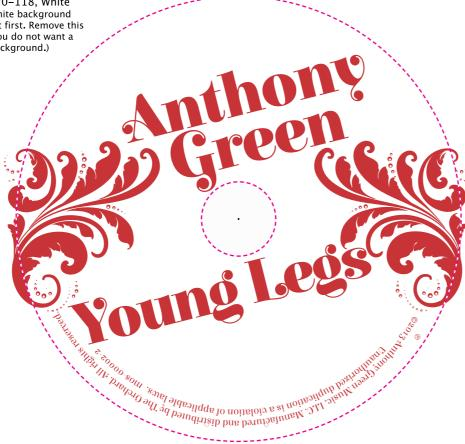
Name Selection# Ink of

RAINBO CD LABEL TEMPLATE 818-280-1100

Ink 1: 20-118, White (Solid white background will print first. Remove this text if you do not want a white background.)



SHADED AREA SHOWS ACCEPTABLE PRINT AREA





Deviations from these specs may result in additional charges.

PRINT AREAS...

Silkscreen

- 133 ls -

Acceptable print areas: Between the two diameters 118mm and 20mm.

· We don't suggest putting type within the 46mm circle unless it is over a solid (white or other colored) background, because the surface of the CD is not silvered between 20mm and 46mm. The area of the CD between diameters 20mm and 40mm is a clear background that is different from the main surface of the CD. The area between 40mm and 46mm is a ID Ring that is mirrored but has identifying numbers and letters on it.

DO NOT INCLUDE...

- DO NOT INCLUDE KEYLINES (lines showing the border of a printable area) unless you want them to appear on the finished CD.
- · DO NOT INCLUDE A CENTER MARK.

TYPE / LINE SIZES...

- LIMITS OF TYPE SIZES: For best results, avoid using very thin or very small type (below 6 pt.), especially if it is to be reversed.
- MINIMUM LINE WIDTH: 1/2 PT. (0.15 mm)

for REVERSES: 1 PT. (0.30 mm)

- TRAPPING SPECS: 1/2 PT. (0.15 mm)
- MINIMUM EMULSION DENSITY FOR LINE ART: 3.5

FOR HALFTONES: 4.0

COLOR AND IMAGES...

- · INK COLORS: Please indicate the PMS or process ink color on each film. Lighter inks will print first.
- · For best results, avoid screen values under 15%. They tend to print even lighter, Also, photographs will look better over a solid white background than over the plain silver disc.
- · 4-Color Printing: If supplying film, please provide a color proof of the film. If you would like a white background as a 5th color, please provide the solid background. Avoid screen values under 15%.

THE COLOR "WHITE"...

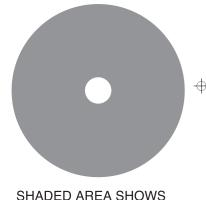
- The CD art will be printed directly onto a silver CD unless you request or provide a solid white background. To provide such a background, make a separate CD document with the entire CD black, labeled "white ink."
- · Otherwise, anything that appears white on this template will end up being the color of the CD (silver). To specify spot white areas, make the white areas 100% of a process color or a PMS color, and include a note on the document. (For example: Magenta=WHITE INK)

FILM SPECS: 133 LINE SCREEN, EMULSION UP, FILM POSITIVE

Name Selection# Ink of

RAINBO CD LABEL TEMPLATE 818-280-1100

Ink 1: 20-118, White (Solid white background will print first. Remove this text if you do not want a white background.)



ACCEPTABLE PRINT AREA



IMPORTANT CD LABEL SPECS

Deviations from these specs may result in additional charges.

PRINT AREAS...

Acceptable print areas: Between the two diameters 118mm and 20mm.

· We don't suggest putting type within the 46mm circle unless it is over a solid (white or other colored) background, because the surface of the CD is not silvered between 20mm and 46mm. The area of the CD between diameters 20mm and 40mm is a clear background that is different from the main surface of the CD. The area between 40mm and 46mm is a ID Ring that is mirrored but has identifying numbers and letters on it.

DO NOT INCLUDE...

- DO NOT INCLUDE KEYLINES (lines showing the border of a printable area) unless you want them to appear on the finished CD.
- · DO NOT INCLUDE A CENTER MARK.

TYPE / LINE SIZES...

- LIMITS OF TYPE SIZES: For best results, avoid using very thin or very small type (below 6 pt.), especially if it is to be reversed.
- MINIMUM LINE WIDTH: 1/2 PT. (0.15 mm)

for REVERSES: 1 PT. (0.30 mm)

- TRAPPING SPECS: 1/2 PT. (0.15 mm)
- MINIMUM EMULSION DENSITY FOR LINE ART: 3.5

FOR HALFTONES: 4.0

COLOR AND IMAGES...

- · INK COLORS: Please indicate the PMS or process ink color on each film. Lighter inks will print first.
- · For best results, avoid screen values under 15%. They tend to print even lighter, Also, photographs will look better over a solid white background than over the plain silver disc.
- · 4-Color Printing: If supplying film, please provide a color proof of the film. If you would like a white background as a 5th color, please provide the solid background. Avoid screen values under 15%.

THE COLOR "WHITE"...

- The CD art will be printed directly onto a silver CD unless you request or provide a solid white background. To provide such a background, make a separate CD document with the entire CD black, labeled "white ink."
- · Otherwise, anything that appears white on this template will end up being the color of the CD (silver). To specify spot white areas, make the white areas 100% of a process color or a PMS color, and include a note on the document. (For example: Magenta=WHITE INK)

FILM SPECS: 133 LINE SCREEN, EMULSION UP, FILM POSITIVE

